The Past is a Crooked Game

A Case for New York Noir

by Jesse Reichler

v2.91 - 6/152/25

SUMMARY

This is a short tutorial case for New York Noir, told as a flashback from the 1930s to the early 1900s. It is meant to introduce new players to the world of New York Noir.

- Author: Jesse Reichler < jessereichler@gmail.com>
- Status: Playable
- Additional credits: Editing by Debbie Levy
- Game system: nyNoir
- Campaign: High & Low (part 1)
- Case date: 6/10/1915
- Difficulty: 1 out of 5
- Playtime: 2 hours
- Cautions: Suitable for all audiences
- Compiled: Monday, June 16, 2025 at 09:52 PM / Casebook v4.67 (6/15/25)
- Typesetting: 10pt letter oneside (xelatex)
- Stats: 68 Leads / 2 Docs / 4 Markers / 2 Images / 3 Days / 11.5k Words (173 avg.) / 68.5 KB

Table of Contents

Front Matter	
Cover Page	
Table of Contents	
Instructions	
Log sheets	
Prelude	
Introduction	
Day One	
Manhattan Police Headquarters, 240	
Centre St, 2nd floor	
Sam's tips for using the directories	1
Getting ready to head out	1
Evening of Day 1	1
Day Two	1
Morning Crosswords	1
Evening of Day 2	1
LEADS	2
1	2
1-1978	2
1-3901	2
1-7062	2
1-9030	2
2	2
2-2915	2
2-5808	2
2-6599	2
2-7756	3
2-8920	3
2-9148	3
3	3
3-1774	3
3-1851	З
3-4564	3
4	3
4-2821	3
4-3500	3
4-5360	4
5	4
5-0469	4
5-1068	4

5-1290	44
5-4586	45
5-8755	46
6	47
6-5810	48
6-6463	49
7	50
7-0031	51
7-3019	52
7-3490	53
7-3771	54
7-3773	55
7-5502	56
7-7781	57
7-8245	58
7-8927	59
7-9882	60
8	61
8-5257	62
8-6011	63
8-8699	64
8-9249	65
0 9249	05
DOCUMENTS	66
Document 1	67
Document 2	68
	~~~
END	69
Conclusion	69
ConclusionQuestions	69 70
Conclusion Questions Solving the case back at Police HQ	69 70 71
Conclusion Questions Solving the case back at Police HQ Epilogue - Brooklyn Heights 1935	69 70 71 71
Conclusion Questions Solving the case back at Police HQ Epilogue - Brooklyn Heights 1935 Final Scoring	69 70 71
Conclusion Questions Solving the case back at Police HQ Epilogue - Brooklyn Heights 1935	69 70 71 71 73
Conclusion Questions Solving the case back at Police HQ Epilogue - Brooklyn Heights 1935 Final Scoring Postscript: Behind the Scenes Full Walkthrough	69 70 71 71 73 74 75
Conclusion Questions Solving the case back at Police HQ Epilogue - Brooklyn Heights 1935 Final Scoring Postscript: Behind the Scenes	69 70 71 71 73 74
Conclusion Questions Solving the case back at Police HQ Epilogue - Brooklyn Heights 1935 Final Scoring Postscript: Behind the Scenes Full Walkthrough	69 70 71 73 74 75 <b>77</b> 78
Conclusion Questions Solving the case back at Police HQ Epilogue - Brooklyn Heights 1935 Final Scoring Postscript: Behind the Scenes Full Walkthrough Hint for Marker A1 Hint for Marker B1	69 70 71 73 74 75 <b>77</b> 78 79
Conclusion Questions Solving the case back at Police HQ Epilogue - Brooklyn Heights 1935 Final Scoring Postscript: Behind the Scenes Full Walkthrough Hint for Marker A1 Hint for Marker B1 Hint for Marker C1	69 70 71 73 74 75 <b>77</b> 78 79 80
Conclusion Questions Solving the case back at Police HQ Epilogue - Brooklyn Heights 1935 Final Scoring Postscript: Behind the Scenes Full Walkthrough HINTS Hint for Marker A1 Hint for Marker B1 Hint for Marker C1 Hint for Marker D1	69 70 71 73 74 75 <b>77</b> 78 79 80 81
Conclusion Questions Solving the case back at Police HQ Epilogue - Brooklyn Heights 1935 Final Scoring Postscript: Behind the Scenes Full Walkthrough Hint for Marker A1 Hint for Marker B1 Hint for Marker C1	69 70 71 73 74 75 <b>77</b> 78 79 80

#### Instructions

To play this case you will need the v3 base document set from New York Noir (https://www.nynoir. org/downloads):

- Quick Start Rules (start with this!)
- White, Yellow, and Reverse Directories
- Map Atlas w/ interleaved Neighborhood Guide
- Rulebook, Research Guide, and Navigation Guide
- A Case Tracking Sheet, Daily Log Sheets (one for each day), and a Campaign Log Sheet. Print these out; the rest can be used digitally (copies may be included in this casebook).

#### Looking up Leads

- Use the table of contents at the start of this casebook to look up leads.
- Remember that looking up a lead that has no entry does not cause time to pass, neither does re-reading a previously visited lead.

#### **Tracking** Time

This case unfolds over multiple days:

- At the start of each day use a new Daily Log Sheet and record the day #, date, and day of week.
- On the top row record the starting time for the day.
- Keep track of every lead you visit and the time of each visit.

#### Events

At the start of each day you will schedule an **evening event** that triggers at a specific time:

- Record this in the Scheduled Events section at the bottom of the current day's Daily Log Sheet.
- When you reach or pass this time, finish any in-progress action and then go to the event lead.
- Typically, this evening event will let you know whether to end your current day immediately, or whether you must enter **overtime** in order to find certain markers first.
- Whatever the case, you will find instructions on what to do in the evening event.

#### Alternative Flextime Mode

Flextime mode is an optional way to play for those who dislike having to track the passage of time:

• Continue to record each lead you visit but ignore all time tracking instructions during the game and do not bother track your current time.

- If you encounter text asking you what time of day it is, simply pick a time of your choice between the day's start time and evening event time.
- When you are ready to end your day, just read the **evening event** lead.
- Flextime mode reduces bookkeeping, but also tension; it will not otherwise reduce the richness of your experience.

#### Hints

There is a hint section at the back of this casebook:

- Consult a hint if you are having trouble finding a required marker that must be found before the end of the day.
- Consult a hint if you encounter difficulty working with fingerprints, criminal histories, or codes and ciphers.

#### **Investigative Resource Points**

You will occasionally receive Investigative Resource Points (IRP).

- IRP can be tracked at the bottom center of your Case Tracking Sheet.
- IRP accumulate throughout the case, and you will have multiple opportunities to spend them.
- At the end of your case any unspent IRP will positively impact your score and reputation.

#### Wrapping-up

After the last day of your case ends, you will proceed to a conclusion section, but you will have a final opportunity to resume searching for leads without any time limit.

#### TIPS

- This is a tutorial case, do not hesitate to read a hint if you get stuck!
- There is a complete solution walkthrough for the case, if you just want to read a summary of how an experienced player could have solved it.

#### NEW YORK NOIR - CASE TRACKING SHEET

			Data(a) Diamation Final Game ato	case Name
MARKERS		<u> 85</u>	Date(s) Played, Duration, Final Score, etc.:	DOCUMENTS
Al	A2	A3		1
Bl	B2	B3	DEMERITS	3
Cl	C2	C3		4 5
Dl	D2	D3		6
El	E2	E3		7 8
Fl	F2	F3		9
Gl	G2	G3	REPUTATION	10 11
Hl	H2	H3		12 13
11	12	13		14
J1	J2	J3		15 16
Kl	K2	K3	CULTURE	17
Ll	L2	L3		18 19
Ml	M2	M3		20
Nl	N2	N3		21
01	02	03	OTHER	23
Pl	P2	P3		24 25
ଦ୍ୱୀ	ଦ୍ୱଥ	କୃଓ		26
Rl	R2	R3	OTHER TAGS	27 28
S1	S2	S3		29 30
Tl	T2	T3		31
บา	U2	<b>U</b> 3	TRACKS	32 33
Vl	V2	V3		34
Wl	W2	W3		35 36
Xl	X2	X3		37
Yl	Y2	¥3		38 39
Z1	Z2	Z3		40

#### NEW YORK NOIR - DAILY LOG SHEET

Dav#	Day of Week

Day#	Day of Week	Date	
		RETUR	

TIME	LE	AD	NOTES	RETURN?
	1		SCHEDULED EVENTS	REQUIRED?

#### NEW YORK NOIR - DAILY LOG SHEET

Dav#	Day of Week

Day#	Day of Week	Date	
		RETUR	

TIME	LE	AD	NOTES	RETURN?
	1		SCHEDULED EVENTS	REQUIRED?

# Prelude

"The past and the present are within my field of inquiry, but what a man may do in the future is a hard question to answer."

- Sherlock Holmes

#### Introduction

#### 9 AM - Saturday, June 15th, 1935

I'm standing in my boxer shorts in the kitchen of my little studio apartment in Brooklyn Heights, staring at the coffee pot on the stove. It feels like it's 100 degrees in this place. I could still try to go back to bed but it's hard to sleep in this heat. Or I could go grab that old dusty bottle of Macallan down from the top shelf. My brain's not working yet and I can feel it drifting off.

My dad would have been 78 today. I can feel my stomach tighten up when I think about it. I pull the step stool over and get the bottle down, along with the old glass that sits up there next to it. I blow out the dust and wipe it out with my shirt.

He was a serious man, my dad. I can't remember him ever telling a joke. Hell, I can't remember him ever laughing at a joke. I guess he had a tough life, or maybe that was just who he was. Maybe he laughed when he was at work.

He was just a kid when my grandparents loaded him aboard a boat on the southern shore of England and took their chances in the New World. I guess he didn't do too bad in the end... At one time he was the top homicide detective in New York City. But then, it came at a cost, didn't it?

I pour myself a slug of whiskey and look up at the ceiling fan. I think back to how sharp he looked in his dress uniform and how proud he was, back before things all went wrong.

With the whiskey comes a memory I haven't thought of for a long time. A hot summer day a lot like this one, but 20 years ago. That morning I took the train into Manhattan with my father to his office in the Centre Street police headquarters. It seems to me I had gone in with him a few times before that, but that's the only day I have a real memory of. It was my 14th birthday that day and I remember thinking there was something different about the way my father had been talking to me lately. His words had a little more weight behind them. I remember he had me pull up a chair in front of his desk, and I remember thinking "this is serious..."

[Continue to next entry...]

# Day One

"Childhood is the first great adventure of the human mind."

- Sherlock Holmes

#### Manhattan Police Headquarters, 240 Centre St, 2nd floor

#### 10 AM - Thursday, June 10th, 1915

It's my 14th birthday and I'm on summer vacation from school. I'm sitting in a wooden chair on the 2nd floor of Police Headquarters on Centre Street, facing my father, who's peering over his desk at me like the world is resting on his shoulders. Other kids might be hoping for a party or a new toy on their birthday, but me, there's no place I'd rather be.

"Jack," he says, "how do you feel about giving your old man a hand today, and helping me with something?"

There's a pause then, where I should be answering him, but there's no words coming out of my mouth and I'm in some kind of slow motion trance. There's electricity in the air.

"There was a robbery yesterday at the bakery across the street. Jack, the thief may be armed with a knife, so you need to be careful, do you understand?"

From the center drawer he pulls out a sheet of paper and slides it over to me.

Circle **Document 1** in your case log. You have gained access to **Document 1** (Memo sheet on Jacob Thomson), which can be found at the back of this case book on page 67.

"This guy here is our main suspect: Jacob Thomson. He was supposed to come in this morning for an interview, but he never showed. So we need to find him."

There's a long pause, but I still haven't found my voice and I can't take my eyes off the sheet in front of me.

"I'd do it myself, Jack, but I need to be here to answer the phones, and everyone else is busy." I turn to look around at the bullpen but he stops me.

"Jack, look at me," he says, and I turn back to him. "You don't have to bring him in, you just have to find him. Do you understand?" I still can't speak, but I nod my head – yes, I understand.

"Okay," he says, "good."

He opens a desk drawer near his left foot and pulls out a stack of books, which he drops on the desk with a loud "thump."

"If you're going to be useful, you're going to need to familiarize yourself with these directories. Have a look through them, and when you're ready for some tips on how to use them, let me know."

[Continue to next entry...]



#### Sam's tips for using the directories

"OK, let me show you how to use these directories." He slides a thick book over to me. "This is the **Manhattan White Pages**. Here you'll find a complete list of residents, businesses, and government offices, listed *alphabetically*. If you know someone's last name or the name of a business, you can look it up here. You'll find the person's street address, their neighborhood block number, and their phone number, which you can use to contact them."

"Next, we have the **Manhattan Yellow Pages**, which lists businesses and offices organized by business type. If you know the kind of business you're looking for, let's say a bank or a subway station, you can look them up here. There's even an index in the front if you aren't sure what kind of business you're looking for."

"Lastly, we have this little beauty here." He pushes the largest of the books over to me. "This is what we call a **Reverse Directory**. Now these other two books are nothing special. But this one here, this is something only the police have." My greedy hands slowly reach out and touch the edge of the book.

"Look here," he says, as he opens it up and turns it to face me. "See how it's organized by neighborhood and block number. If you know where a person lives or where a particular business is located, you can use this book to identify what other people and places are nearby. Pretty neat, huh?" My brain is going 100 miles per hour trying to process what he's saying as fast as I can.

"In fact," he says, "it even lists the occupants of each apartment building. So if you can figure out what apartment someone lives in, you can use this to find their nextdoor neighbors, or to contact the doorman or maintenance guy."

"Jack," he says, waiting a long moment for me to look up from the book, "don't underestimate how useful it can be to talk to the workers – doormen, subway station attendants, shoe shiners, waitresses, you name it. They're your eyes and ears."

"OK, now those three books are your bread and butter, but sometimes you're going to need a map to help you figure out what's where. That's where this comes in – it's a **Manhattan Map Atlas**, organized by neighborhood." He pushes the colorful book over to me. "There's a map for each neighborhood, arranged alphabetically, plus some extra maps at the end that you probably won't need. You can see each block is numbered, just like in the directories. You'll also notice some symbols indicating the locations of subway and bus stations, and police precincts. If you're tailing someone who spots you, there's a good bet they'll try to lose you in the subway." "But remember, people are creatures of habit – most people never venture too far beyond the neighborhoods they live and work in. So if you're trying to locate someone, focus your efforts on the neighborhoods they're known to frequent. Or at least start there, and then when you run out of loose threads close to home, well, you can start pulling on the more stubborn ones. You understand?" I'm not sure I do, but I nod anyway.

"OK. Now lastly, you might find these two **Detective Guides** useful one day. This one here deals with all the different ways to travel in the city and the time it takes. It's not easy retracing someone's steps, but sometimes if you're clever you can reconstruct how they got from point A to point B, and then find someone who saw them. And this guide here is a list of places useful for doing research. If you need to look up some official records, this list can be your best friend. But listen, you won't need these two for this case – they're for when you get to the big leagues."

"Take a look through the books and let me know when you think you're ready to get started."

[Continue to next entry...]



#### Getting ready to head out

I spend a few minutes at the desk, looking through the books and directories, until my father finally gets up and says, "OK then – I'll leave you to it, Jack. There's three things I need you to do for me. First, get confirmation that this guy is our robber. Second, figure out whether he was working alone or with an accomplice. And third, figure out where we can find him to pick him up. Oh, and if someone gives you a hard time, you show them this."

Circle **Document 2** in your case log. You have gained access to **Document 2** (Deputy Detective Note), which can be found at the back of this case book on page 68.

"And Jack, if you do figure out where this guy's at, you keep your distance. Just pick up a payphone and tell them to connect you to me at the number on that sheet, and we'll go pick him up. Or call me if you get stuck."

"Maybe he's at home?" I say, sheepishly.

My father chuckles and ruffles my hair, then sits back down and leans over the desk to look me in the eye.

"I don't think it's going to be that easy, Jack. You're going to have to get out there and get your hands dirty. Knock on a few doors, ask some questions. You understand? Check out the scene of the crime with your own eyes. Talk to witnesses. Figure out who you can trust and who's lying to you. What do you think? You think you're up for it?"

I look from my father back down to the books on his desk.

"Think of it like chasing down loose ends, Jack. It doesn't really matter where you start, as long as you don't forget to chase down all the loose ends."

He reaches down and slides open the center drawer of his desk. "Now some guys trust their gut, but me, I trust in my notebook." And with that he pulls out a brown leather padded notebook and puts it in front of me. "This is for you," he says, and he taps the notebook slowly with his index finger. "Keep good notes, Jack, that's how you solve a case. Good notes. You understand?"

"Yes sir," I say, still not looking up from the desk.

"Good man," he says. Then I feel his reassuring hand on my back and he's gone, and I'm all alone with my books, trying to decide where to start.

Becord the following mandatory event in your schedule:

- When: Today, day #1 (Thursday, June 10th, 1915).
- Time: 5pm
- Where: 5-4586 (p.45)
- Mandatory: YES.

When you reach this time (or finish an action that causes you to surpass it) you are **required** to go to the specified lead above, which will instruct you on how to conclude your day.

You are now ready to start your day. On a blank case log sheet record that it is Day 1 (Thu, Jun 10th) and that the current time is 10am. Then close this case book and begin searching for leads in the directories. Don't forget to keep an eye on your schedule for the 5pm event above that will trigger and lead to the conclusion of your work day.





Stop reading this case book now, and begin searching for leads in the directories.

Do not turn the page. You should have set an event which will trigger at the end of **day l**, which will instruct you on what to do when the day ends.



#### Evening of Day 1

I don't remember much of that evening in the summer of 1915. I think I walked in the front door and then headed straight to my room. I wanted to record my thoughts while they were still fresh in my mind, and work out plans for the next day.

I remember my mom calling me down for dinner but I asked to take mine to my room so I could keep writing. Normally she'd never stand for that – dinner was family time. But that day she said it was ok. Then later, before bed, my sister Penny came in to play me something she had just learned on her trumpet.

Maybe she was just playing scales, but my memories of that day are untrustworthy, and in my mind's eye she's playing something magical from another world.



## **STOP!**

Turn the page when you are ready to begin **day 2**.

NOTE: If you've been playing for a couple of hours, now might be a good time to take a break before continuing...



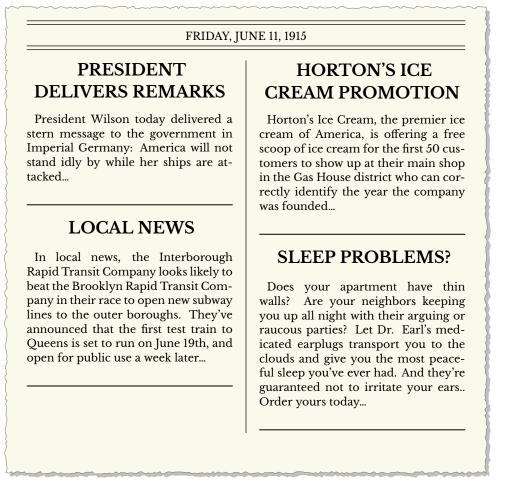
# Day Two

#### **Morning Crosswords**

#### 8 AM - Friday, June 11th, 1915

I barely slept last night thinking about Jacob Thomson, and how to find him. I'm out of bed at the first hint of sunlight through the window, and then into the kitchen for a bowl of cereal. Pop is still asleep, but my mother is in the kitchen, sitting at the table doing her crosswords and humming some classical music tune to herself.

I bounce down at the table, and she pushes the box of Corn Flakes from the center of the table over to my empty bowl without looking up. I pull over the newspaper and glance through the headlines and adverts...



"You're headed out to find your bad guy today, I suppose?" she asks, head down and black pen scribbling in her crosswords.

"Yes, 'mam," I say.

"I suppose your father has told you to be careful out there on your own?"

"I'm always careful, Mom," I say. Her head stays down, focused at the crosswords, but her pen isn't moving and I see her eyebrows raise up. "I have my doubts," she seems to say.

Then she pushes her crosswords aside and looks at me seriously, catching my attention and causing me to freeze with the spoon at my mouth.

"Just remember, Jack," she says, "what your father does... It's not a game, you know? People get hurt doing what he does. You have to take it seriously." Then she reconsiders slightly. "I mean, yes it is a game in a way, but it's not a game. Do you understand?"

I nod, though I'm not sure I do. Then we sit together in silence for a bit, before I put my bowl in the sink and head out the door with just enough change to ride the subway to Manhattan and back.

Record the following **mandatory** event in your schedule:

- When: Today, day #2 (Friday, June 11th, 1915).
- Time: 7pm
- Where: 7-3490 (p.53)
- Mandatory: YES.

When you reach this time (or finish an action that causes you to surpass it) you are **required** to go to the specified lead above, which will instruct you on how to conclude your day.

You are now ready to start your day. On a blank case log sheet record that it is Day 2 (Fri, Jun 11th) and that the current time is 8am. Then close this case book and begin searching for leads in the directories. Don't forget to keep an eye on your schedule for the 7pm event above that will trigger and lead to the conclusion of your work day.





Stop reading this case book now, and begin searching for leads in the directories.

Do not turn the page. You should have set an event which will trigger at the end of **day 2**, which will instruct you on what to do when the day ends.



#### Evening of Day 2

It's 7pm on Friday, June 11th, 1915 (day #2), and your case is coming to an end.

If there are still leads you wish to visit before ending the case, you may visit those leads now.

Tick 3 demerit boxes in your case log if you choose to do so.

Consider yourself in overtime. In overtime there is no limit to how many leads you may visit, and time does not advance past **7pm** (ignore any instructions to do so).

When you are ready to conclude the case and answer questions, proceed to Conclusion (p.69).



# LEADS

## STOP!

WARNING! Do **not** read through the rest of this document like a book from beginning to end. Lead entries are meant to be read individually only when you look up a lead by its number.

Close this book now and follow rulebook instructions for looking up leads.

#### **1–1978** Tallerico and Brother Bakery 396 Broome St, LI Time: 60 minutes

When I show my deputy detective note to the guy behind the counter at Tallerico and Brother Bakery, I'm treated like a celebrity. He sits me down at a small stool and cuts me a big slice of sourdough bread and smears some butter on it. "Try this, kid – it's just out of the oven."

"I'm here about the robbery," I say.

"I bet you are," he says, then stands up and puts his hands behind his back and starts pacing in front of me as he tells me what happened.

"It's like this. Yesterday afternoon I was working at the counter, just like today, and this guy comes in demanding all the money in the register."

"And he had a knife?" I ask.

"No, no knife."

"Oh?"

"Yeah, he was just a young fella. I suppose I could have argued with him, but it was a slow day and we only had a couple of dollars in the till. I figured it was easier to just give it to him."

For a moment I find myself staring up at my shoes, rubbing the back of my head and lost in thought. Eventually I come back to earth, and bite into a piece of bread. "Then what happened?" I ask while chewing.

"Well, I gave him the money, of course, and off he ran."

We both look out the front door in silence, then I ask, "Which way did he run?"

"Which way did he run?" he repeats back to me. Then to himself as he continues pacing. "Which way did he run... That's a good question. South, I think."

I pull out the suspect sheet and show it to him. "And this is the guy who robbed you?"

"I didn't recognize the guy," he says. "He had a mask on." Then he remembers something. "I think the lady who runs the bar down on Mulberry saw him – he dropped his mask right in front of her."

I finish off the last bite of bread and thank him for his cooperation.



#### **1-3901** Hint for Marker C1 (p.80) contd.

Maybe we could try talking to someone who could confirm their appearance?

If this hadn't already occurred to you, mark **2** demerit boxes in your case log.





On the ground floor I knock on the door belonging to Marvin, the maintenance guy at the Monterey Apartments, but he can't tell me anything other than to confirm that Richard Thomsen has got long black greasy hair, and has had a guest with short brown hair staying with him recently.

Circle Marker Cl in your case log.





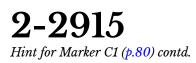
258 Manhattan Ave, CH Time: 60 minutes

The Hat Market in Central Harlem is a small store, not more than 15 foot square, but every inch of it is packed with hats of all types, from floor to ceiling.

"You're asking me if I remember a guy who bought a bowler hat from us?" says the salesman. "Half the hats we sell are bowler hats. You gotta be kidding me."



# 



Hint: Neighbors are always good sources of information, but don't overlook apartment building doormen or maintenance workers as well – they often know all the scuttlebutt.

☑ If this hadn't already occurred to you, mark **3** demerit boxes in your case log.





The squat middle aged guy at the newsstand tells me, never removing the cigar from his mouth, that he did see someone run by him yesterday in an unnatural hurry and jump in the passenger seat of a waiting yellow taxi cab. He says the guy had short black hair and was about 6ft, and the driver was wearing a bowler hat but had long black straggly hair underneath it.

Circle Marker D1 in your case log.

°÷≓®÷÷≁⊳

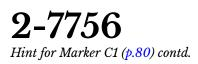
## 2-6599

NYPD - Police Headquarters (7-8245 on p.58) contd.

Pop listens to me as I explain what I've done so far and where I'm stuck. If I've found all of day I's required items, I could just call it a night and start fresh tomorrow, or I could read a hint for one of my required tags.

If you have circled Marker D1 in your case log, go to 2-9148 on p.32.





Hint: If we have a physical description of an accomplice, our next step would be to get confirmation of someone who matches that description.

☑ If this hadn't already occurred to you, mark **2** demerit boxes in your case log.





Thomson, Jacob 303 E. 8th St, LE Time: 60 minutes

The idea of knocking on Jacob Thomson's door fills me with dread. The whole block seems rundown and dangerous. I spend 15 minutes across the street, hoping I'll spot him leaving, and trying to work up the courage to cross the street. Finally I come up with a story in my head about looking for a lost dog, but I feel a wave of relief when no one answers the door.

As I'm about to leave, an old woman with curlers in her hair and a small poodle in her arms sticks her head out of the next door window.

"You looking for Jacob?" she asks.

"I lost my dog," I say, without thinking. She looks down at her poodle as if to check that it's hers.

"Do you know Mr. Thomson?" I ask, regaining my wits.

"Mister *Thomson*..." she says, with not a small amount of disdain, "was evicted last month. I think he went uptown to live with his cousin. Trying to avoid the law, no doubt."

"Do you know his cousin's name?" I ask.

"Don't remember his first name but I remember he said his last name was almost the same as his, only slightly different..."



## 2-9148

NYPD - Police Headquarters (2-6599 on p.29) contd.

I tell him what the bartender said about the police having the mask and he confirms that the police booked it into evidence but says that it had no evidentiary value.



# 

#### **3-1774** Hint for Marker D1 (p.81) contd.

Hint: Have we fully retraced the escape route of the robber? Use the map and the Reverse Directory to identify the last moments of his getaway.

☑ If this hadn't already occurred to you, mark **2** demerit boxes in your case log.



### 3-1851

Inside Horton's Ice Cream (contd. from 6-6463 on p.49) Time: 60 minutes

"Clever boy," she says, and steps aside so that I can enter. "I'll bet you saw that in our yellow pages ad, didn't you?"

I sit down on a stool facing the counter, my mouth watering. In my opinion, there's never a bad time for ice cream. The young lady who quizzed me on my way in has moved behind the counter, and puts both her elbows down on the counter so she can get a good look at me, her smile widening.

"How about I make you a Horton's special sundae?" she asks.

"It's free?" I ask. I figure you can never be too careful with these things.

She laughs. "Yes, it's free." Then she turns around and gets to work pulling items from jars and adding them to a silver float dish, then leans into a deep wooden barrel with a metal scoop. When she's finally done, she returns and slides in front of me what can only be described as a piece of art. Two perfectly round scoops of vanilla ice cream, covered in chocolate sauce and whip cream, and topped with nuts, cherries, and colorful items I don't recognize. She puts her elbows back down on the counter and looks at me with her wide smile and winks.

✓ Tick **3** culture boxes in your case log.





Time: 60 minutes

"Never heard of him, kid." says the overweight dispatcher from his perch at the Little Italy Cab depot when I ask about Jacob Thomson. "Is your guy Italian? Most of our drivers are locals to Little Italy."

**≈≓®®≓**⊷





The central taxi cab office tells me to go visit individual neighborhood taxi cab companies if I'm trying to locate a specific driver.

**→₩₩₩₩₩**₩₩



Yellow Taxicab Company 25 E. Broadway, CT Time: 60 minutes

"He doesn't drive for us."



Yellow Cab Company 30 Hudson St, CC Time: 60 minutes

"He doesn't drive for us."

**→₩₩₩₩₩**₩₩

# 

#### **5-0469** Hint for Marker C1 (p.80) contd.

Hint: The doorman/maintenance worker of an apartment building can be visited by going to the main entry under the name of the Apartment building in any of the directories. And remember, if you know someone who lives in an apartment building you can also find a list of their neighbors in the Reverse directory.

If this hadn't already occurred to you, mark 1 demerit box in your case log.





I knock on the door but there's no answer.

#### **5-1290** Ivanov, E. Apt 2e 351 W. 114th St, CH (apt. 2e)

*Time: 30 minutes* 

I knock on the door of 2e, and I see a flash of light from the peephole, then a pause. The door opens and I see the shape of a bearded old man in the shadows.

"In, in," he says.

I step into the dark hallway, and my nose twists at the smell of sweat and stale air. "Is about the robbers?" he asks me without prompting.

"What do you know about the robbery?" I ask.

"Walls very thin. Like paper. I hearded them – next door – apartment 2d. They robberies someone, yes?"

"What did you hear?" I ask.

"I hearded the man next door and his friend, talking about robbing store."

"Both of them?"

"Yes, both," he says. "Bad men, both."

"Can you tell me about the men in 2d, what do they look like?"

"Ask Marvin, downstairs. I stay inside. Not see, only hear. Bad voices. Bad men."

"What about now?" I ask. "Are they still there next door?"

"Only one man there now. Other man left and not come back."

And with that he ushers me out the door.

Circle Marker Cl in your case log.



### 5-4586

Getting ready to head out (p.11) - Evening Event for day 1

It's 5pm on Thursday, June 10th, 1915, and day #1 is ending.

- The following **2** items must be found before you may move on:
  - Marker Al
  - Marker D1

Record +1 reputation in your case log for each of these items that you have already found, and an additional +2 reputation in your case log if you have already found **both** items.

If you have not yet found **both** items, resume searching for leads now until you have (using hints if needed), and consider yourself in "**overtime**" for the rest of the day; in overtime, time does not advance past **5pm**.

As soon as you have found both items, you must proceed to: Evening of Day 1 (p.14).



**5–8755** Mulberry Street Bar 176 Mulberry St, LI-28 Time: 60 minutes

All eyes turn to me as I push through the swinging door at the Mulberry Street Bar. Well, there's only one guy in the place, a tiny old man hunched over a small dirty-looking glass of brown liquid. There's a rather plump woman in long pants and an oversized long-sleeve white shirt wiping down a table near the entrance.

"What can I get you?" she asks, without skipping a beat. I look up at the chalkboard above the bar for a moment as if I'm thinking about what I want to drink. Then I remember why I'm here.

"I'm investigating the robbery that happened at the Bakery yesterday."

"Are you now?" she says, looking me over.

"Yes 'mam. I understand you may have gotten a look at the bad guy."

"Sure did," she says. "It was Jacob."

"Are you quite sure?"

"Oh yes, he was a regular. I was outside the bar when he came running by and practically ran me over."

"Jacob Thomson?"

"Yep, that's the one."

"And then what happened?" I ask.

"He was running pretty fast. Dropped his mask then turned left at the corner of Hester at the news stand, and he was gone."

"Did you happen to see what happened to the mask?" I ask.

"Police got it." she says.

Circle Marker Al in your case log.



# 



- If it is day 2 (Fri Jun 11): Go to 7-9882 (p.60)
- Otherwise: I waste an hour looking for information relevant to my case and then leave.

#### **6-6463** Horton's Ice Cream 205 E. 24th St, GD-11 Time: 60 minutes



I manage to find my way through the hazy air in the Gas House district to Horton's Ice Cream shop on 24th Street. There's a small hand-painted sign hanging above the entrance, and through the large glass window I can see rows on rows of ice cream toppings in tall glass jars – nuts of every variety, and candy sprinkles in a dozen different colors. A young woman in the doorway in an old fashioned dress smiles widely as she sees me approach.

"Are you here for the free ice cream? Can you tell me when Horton's was founded?"

[If you know the year it was founded, go to lead "**3-XXXX**" where XXXX is the year of the founding, or come back when you do.]



# 



I knock on the door but there's no answer.



I knock on the door but there's no answer.

### 7-3490

Morning Crosswords (p.16) - Evening Event for day 2

It's 7pm on Friday, June 11th, 1915, and day #2, the final day of your case, is ending.

- The following **2** items must be found before you may move on:
  - Marker B1
  - Marker Cl

Record +1 reputation in your case log for each of these items that you have already found, and an additional +2 reputation in your case log if you have already found **both** items.

If you have not yet found **both** items, resume searching for leads now until you have (using hints if needed), and consider yourself in "**overtime**" for the rest of the day; in overtime, time does not advance past **7pm**.

As soon as you have found both items, you must proceed to: Evening of Day 2 (p.19).



#### **7–3771** Hint for Marker B1 (p.79) contd.

Hint: If we can't get access to where our suspect might be staying, we should try to figure out where he might work. We know his profession and we know he's recently moved neighborhoods. Maybe we can figure out where he's been working most recently...

If this hadn't already occurred to you, mark 2 demerit boxes in your case log.





I find a pay phone and call the operator, and ask her to put me through to detective Sam Deverell at police headquarters. Much to my surprise, after a brief delay, she puts me through.

If you have circled in your case log **all** of the following 4 items (**Marker Al**, **Marker Bl**, **Marker Cl**, and **Marker Dl**), you are ready to solve the case; go to Conclusion (p.69).

Otherwise: Pop tells me to keep searching (or I could read a hint for one of the day's required tags).





"Yeah, Jacob drives for us," says the middle aged balding man with massive coke bottle glasses who is standing outside of the 115th Street depot with a cane in hand. "Him and his cousin Richard. They're off today, but they'll both be in on Monday morning at 9am to pick up their paychecks."

Circle Marker Bl in your case log.



#### **7–7781** NYPD - Police Headquarters (7-8245 on p.58) contd.

Pop listens to me as I explain what I've done so far and where I'm stuck, and tells me I don't have much time left before he'll have to send out one of the other detectives. I plead with him to let me finish the job, and hurry back downstairs. If I'm stuck I can always read a hint for one of the day's required tags.





No one seems to pay me much mind as I walk through the big wooden doors at 240 Centre Street and head up to the 2nd floor. I find my father sitting at his desk, reading the paper and smoking his pipe. He looks up as I approach him.

"How are you doing, Jack? Solved the case yet?"

If you have circled in your case log **all** of the following 4 items (**Marker A1**, **Marker B1**, **Marker C1**, and **Marker D1**), you are ready to solve the case, go to Conclusion (p.69).

Otherwise, if it is day 1 (Thu Jun 10), go to 2-6599 on p.29.

Otherwise, if it is day 2 (Fri Jun 11), go to 7-7781 on p.57.

**7-8927** Thomsen, R. 351 W. 114th St, CH (apt. 2d) Time: 60 minutes

The Monterey Apartments building is a short little structure, just two stories tall, with no doorman in sight, and open to the street. The sidewalk is bustling with activity, and I hear strange discordant notes of music from some place nearby that I can't quite wrap my head around. I walk past the maintenance guy's apartment on the ground floor and head upstairs to apartment 2d. After a long while the door creaks open, but only a few inches wide.

"Yeah?" says the thin voice from behind the door.

"I'm looking for my dog," I say, a bit unsure of myself.

"Haven't got a dog," says the man.

"Is Jacob Thomson there?" I ask, without skipping a beat. There's a long pause.

"Is that your dog's name?" he asks.

"No... But Mr. Thomson might have seen my dog, he went missing down on 8th Street."

"You're a long way from 8th Street, kid," says the voice without a face. "I ain't seen Jacob in weeks. Go back to your own neighborhood, kid, you don't belong uptown." And with that he closes the door, and I hear it lock.



**7-9882** Records on Horton's Ice Cream Time: 60 minutes

After some effort I manage to find someone who can look up the founding date of Horton's Ice Cream: 1851.



# 

### 8-5257

Building Permits & Construction Records 11 Park Pl, CC Time: 60 minutes

- If it is day 2 (Fri Jun 11): Go to 7-9882 (p.60)
- Otherwise: I waste an hour looking for information relevant to my case and then leave.





I knock on the door but there's no answer.



City Wheels Taxi 403 E. 8th St, LE Time: 60 minutes

"Jacob in trouble again, is he?" says the skinny mustachioed guy working the desk in the City Wheels front office.

"Yes sir," I say. "He's wanted for robbery. Or he's a witness to a robbery."

"Well, I can't help you, kid. He used to work for us, but last I heard he moved in with his cousin Richard up in Harlem. He's a cabbie too. But let the police handle it, kid – Harlem's no place for you."



#### **8-9249** Hint for Marker A1 (p.78) contd.

Hint: Visit the scene of the crime and try to follow up on any other witnesses that the victim thinks may have additional information. Use the reverse directory and the map to locate a nearby business of interest.

 $\checkmark$  If this hadn't already occurred to you, mark **2** demerit boxes in your case log.



# DOCUMENTS

## STOP!

Do not access the documents section unless directed to retrieve a specific document.

#### Document 1

Memo sheet on Jacob Thomson, from Manhattan Police Headquarters, 240 Centre St, 2nd floor (p.9)

Name: Jacob Thomson

Age: 18-20(?)

Race: Caucasian

Occupation: Taxi Cab Driver(?)

On the afternoon of Wednesday, June 9th, suspect was seen by witnesses running from the Tallerico bakery in Little Italy, which had just been robbed. Suspect description by bakery owners was unclear.

No answer to knocking on door of suspect's last known home address, but someone identifying themselves as Thomson called in to Police Headquarters Wednesday evening at 8pm, and agreed to come in for a sitdown interview on Thursday, June 10th, at 8am.

#### Document 2

Deputy Detective Note, from Getting ready to head out (p.11)

The bearer of this note, Jack Deverell, has been deputized as a Junior Detective of the New York City Police Department.

Your cooperation is appreciated.

NYPD Homicide Department

Detective Sam Deverell, 7-3773

240 Centre Street

## END

#### Conclusion

You are about to read the final questions for this case. Proceed only when you are ready to end your investigation.



Proceed only when you are ready to answer questions.

#### Questions

Q1. Who is the robber and what is your evidence against them?

Q2. Was anyone else an accessory to the crime? If so, who and how do you know?

Q3. Where and when can the suspect(s) be apprehended?

Q4. What specific crime should be charged (list any aggravating qualifications such as physical harm, threats of violence, use of weapons, etc.)?



**→₩₩₩₩₩**₩₩

#### Solving the case back at Police HQ

Late on Friday afternoon I make my way up the stone steps of 240 Centre Street and walk through the large archway into police headquarters. My thoughts are calm and the building feels more orderly today, less chaotic. The clamor of activity feels somehow more natural today than it did only a couple of days ago. I head up the stairs to the Homicide department and then start over to my father's office. He's sitting at his desk watching me as I approach.

"Got it all figured out, huh?" he says.

"Yes sir, I think so, sir," I say.

"OK, let's hear it," he says, and gestures to the chair in front of his desk. I sit down in the chair but before I can start talking, he puts his hand up to stop me.

"Hold on a second..." he says, then turns around behind him and calls out to the rest of the floor.

"Alphonse, come in and listen to this. Jimmy! Mary! Bring a chair over!" And before I know it his office is crowded with detectives, beat cops, and secretaries.

Suddenly my inner calm has vanished, and I feel my stomach starting to twist in knots. But I don't have time to worry about it for too long before my father is telling me to "start from the beginning."

And so I do. I tell them how I spent the last two days searching for Jacob Thomson, who I talked to, and what I learned. I tell them about the eyewitnesses, the weird old neighbor, and the strange sounds of Harlem. The room is quiet while I'm talking, which I don't realize until I finish my story, then the silence feels deafening. Up till now my father's face has been expressionless, but it suddenly breaks into a wide grin.

"Hot damn!" he says. And all of a sudden the entire room breaks out into raucous exclamations and clapping. In a split second there's hands slapping me on the back and tousling my hair. Alphonse, my father's partner, standing easily over 6 foot, clasps his hand down on the back of my neck and nearly knocks me out of my chair. "You did good, kid," he says. Then the questions start coming from all angles. "Were you scared? Did you catch anyone lying to you? What did the bartender look like? How'd you figure out who was the getaway driver?"

When the attention finally wanes, everyone slowly files out of my father's office, and I can see he's leaning back in his chair with a look I've not seen before, and won't see much in the years that follow. A look that I guess is pride.

"You feel like an egg cream?" he asks, and I nod. "OK, get your jacket. We'll pick up some seltzer and syrup on the way home, and you can tell your mom and sister all about it..."



#### Epilogue - Brooklyn Heights 1935

I'm back in 1935, standing over my kitchen table with the empty glass of whiskey in my hand. Back up on the step stool, and back goes the bottle and the unwashed glass alongside it.

That night in 1915, the two of us arrived home like returning heroes. We all gathered around the kitchen table, and my mother Margaret beamed as she brought over four tall glasses. Then Pop made us all his patented egg cream sodas, and my mother and sister listened with rapt attention, for long trance-like minutes, to my story of how I solved the case of Jacob Thomson and the Bakery Robbery.

And I remember, at the end of my story, looking up at my mother for her approval, and seeing the wide smile on her face. But then she turned serious, and when she finally spoke she asked me something I didn't quite know how to answer. She said, "What did you learn, Jack?" But before I could think what to say, the moment was gone and we were back to drinking our egg creams and laughing.

That evening my father came to say good night, and I asked him what would happen to Jacob Thomson now.

"What do you think should happen to him, Jack?" he asked.

I thought for a long while, and then I guess he decided maybe it was better if I didn't answer that.

"Oh, he'll be OK, Jack," he said, and he put his hand on my cheek. "He's not a bad guy. He just made a mistake. I knew his mother... Promised her I'd keep an eye out on him when she passed. He's harmless." My father must have seen my eyes get wide. "I'm sorry I told you he had a knife," he says, "I just wanted you to keep your distance. But he's a good kid, he'll be alright."

There's a long pause then, before he gets up and goes to turn off the light in my room and looks back over to me. "Maybe tomorrow you and I will go have a talk with him, and he can tell you his side of the story." Then he turns off the light, and I'm left alone with my thoughts.



#### **Final Scoring**

Calculate your final score by assessing how well you answered each question, assigning partial credit as you see fit.

• Ql. Max score of 25: _____

Jacob Thomson was the robber. He was confidently identified by the bartender woman at the Mulberry Street Bar, who witnessed him fleeing the scene.

• Q2. Max score of 25: _____

His cousin Richard Thomsen was an accessory getaway driver. Circumstantial evidence for this relies on matching the description of the getaway driver provided by the newspaper stand guy with the description of Richard from the maintenance man at his building. Give yourself full credit if you visited both Richard's neighbor and the Monterey Apartments maintenance man , and connected the visual description given by the news stand guy of the getaway driver's long black straggly hair with the similar description of Richard given by the maintenance man.

• Q3. Max score of 25:

Jacob had been staying with his cousin Richard at the Monterey Apartments, but his current whereabouts are unknown. The neighbor tells us that Jacob is **not** currently in the apartment. However, both Jacob and Richard are expected to be at Central Harlem Yellow Cab offices on Monday morning at 9am to pick up their paychecks. They're unlikely to skip that, so this would be the best opportunity to apprehend them. If you said to arrest them at the apartment, give yourself a few points of partial credit.

• Q4. Max score of 25: _____

According to the Tallerico bakery owner who was robbed, there was no weapon used in the crime, so "Armed Robbery" would not be appropriate. A charge of simple/unarmed robbery is more appropriate.

Penalties:

Minus 2 points for each demerit; minus 5 points for each day you were forced into overtime.

• Bonus: _____

Plus 5 points for each culture checkbox.

#### Behind the Scenes: Postscript from the Author

The first case I wrote for New York Noir, The Wrong Book, is a long hard case that throws players into the deep end over the course of a full 3 day case. It takes 4+ hours to play.

The idea behind "The Past is a Crooked Game" was to create a short tutorial game that would introduce new players to the world of New York Noir and teach them the basic mechanics of the game. A secondary goal was to have a demonstration case that could be used to teach new authors how to write their own case using the Casebook language.

It's not meant to be a particularly deep case. But I did want to take the opportunity to introduce players to the protagonist from the main campaign, Jack Deverell. So in this story, you get a flashback to one of Jack's earliest memories – his 14th birthday – when his father Sam, a well respected homicide cop, asks Jack to try to solve a crime on his own. Jack's relationship with his father, and the police department, is a complicated one, but players should get a sense for how influential this episode must have been in Jack's childhood. In the rest of the campaign you will follow Jack's career over many decades, from his start in the police department to his last days as a freelance P.I.

I realize it's a bit hard to swallow the idea of a 13-year-old boy being sent out to traipse around the city trying to track down a dangerous armed robber. Initially my idea was that the father had created a "pretend" case for the son's birthday, like a scavenger hunt, with planted clues. But that seemed even more unlikely. In the end, what I came up with is that the father sends him after a suspect who he knows is quite harmless, and only "pretends" that he might be an armed robber. Readers might still have a hard time believing a 13-year-old would be set off on his own to question witnesses and investigate a crime, but things were different back then and kids grew up fast in New York City.



#### Full Walkthrough

Here's one way an experienced detective might have solved the case:

#### Turn 1: Visit the scene of the crime (1-1978: Tallerico and Brother Bakery)

From the suspect sheet we are told the name of the store that was robbed, the Tallerico and Brother Baker in Little Italy. We could look that up in the White pages by name, under Tallerico, or by using the Yellow pages to find Bakeries.

The worker there tells us a few things of note. He tells us the direction the robber fled, he tells us the guy was NOT armed (contrary to what our father told us at the start), and he tells us that the bartender down the street got a look at him.

#### Turn 2: Visit the Mulberry Street Bar (5-8755)

We can look up bars in the Yellow pages, and look for any in Little Italy that are nearby the bakery, or we can use the Reverse directory and a map of Little Italy to look for buildings along the suspects escape route to find any bars or taverns. Either way we are led to the Mulberry Street Bar. There we get a strong eyewitness confirmation that our robber is indeed Jacob Thomson. (She tells us the police got his mask but that's not important to us). This gets us our first marker, **Marker A1** (confirmation of the identity of the robber). The bartender also tells us where he continued running, that he turned left at the corner of Hester at a news stand.

#### Turn 3: Visit the news stand where he was seen running (2-5808 Little Italy News & Mags)

We recreate Jacob's escape route using the Map of Little Italy in conjunction with the Reverse directory to quickly locate the news stand on the corner of Hester and Mulberry, on block #36, or use the Yellow pages to look up news stands and then filter by those in Little Italy. At the Little Italy News & Mags we get eyewitness testimony that he hopped in the passenger seat of a waiting cab, and a visual description of the cab driver (long black stringy hair). This gives us our second marker, **Marker D1**, representing confirmation that Jacob had an accomplice, and his visual description.

#### Turn 4: Visit the home of Jacob Thomson (2-8920: Thomson, Jacob)

Having finished with the scene of the crime we use the White pages to visit to Jacob's last known address. Unsurprisingly, he's not home, but we learn from a neighbor he has been evicted and is probably living "uptown" with his cousin who has a similar last name. If we look in the White pages for a similar last name, there are some viable candidates for his cousin's address, but for now we'll put that off and visit some more obvious leads and try to narrow things down before we waste time knocking on doors.

#### Turn 5: Visit the cab company in the Lower East Side (8-8699: City Wheels Taxi)

From his suspect sheet we believe Jacob may be employed as a cab driver. We could stop by the taxicab company in Little Italy, but he lives in the Lower East side neighborhood, so that's a more likely place for him to work. We look up Taxicabs in the yellow pages and find that City Wheels Taxi operates out of the Lower East Side. A visit there fills in some of the gaps in our knowledge: Jacob's cousin is in Harlem, his first name is Richard, and he's also a cabbie. Could he be the accomplice? We don't have enough proof yet to say that but we have our suspicions.

#### Turn 6: Visit cousin Richard in Harlem (7-8927 Thomsen, R)

Knowing that his cousin lives in Harlem (which is indeed uptown) and that he has a name similar to Thomson, but slightly different, we find one good candidate in the White pages, "Thomsen, R." who lives in the Monterey Apartments in apartment 2d. When we knock on his door we meet a suspicious fellow but unfortunately we don't get a good look at him and he's not very talkative.

#### Turn 7: Visit Richard Tomsen's neighbors

Richard's not very cooperative, but he lives in an apartment building, like many of the residents of Manhattan, so we can talk to his neighbors. Using the Reverse directory we knock on the doors on either side of 2d. We get lucky with Ivanov, E. in Apt 2e (5-1290), a recluse who has a habit of listening to the walls. He gives us a bunch of useful information, including confirmation that both Jacob and Richard were in on the robbery, and that Jacob has left and not come back. That Jacob has not been back to the apartment is a detail we will want to remember when it comes time to answering final questions. This lead gets us marker **Marker Cl**, confirmation that cousin Richard is almost certainly an accessory to the crime.

#### Turn 8: Visit the maintenance man at Monterey Apartments (1-7062)

For good measure we stop by the maintenance man's apartment, which can be found in the Reverse directory under Monterey Apartments (it's the root number under the Apartment building listing, which is used to contact the doorman or maintenance man). We get confirmation that cousin Richard's appearance matches that of the getaway driver, another way for us to get marker **Marker C1** and further evidence against Richard.

#### Turn 9: Visit Central Harlem Yellow Cab (7-5502)

We still don't know where to tell the cops to find Jacob to arrest him. We might suspect he is in the apartment with Richard, but the neighbor told us he left a while ago and hasn't been back since. However, we do remember the City Wheels taxicab company told us that Jacob may have taken a job driving taxis up in Harlem when he went to stay with his cousin. So we look up taxi cab companies in Harlem, and stop by Central Harlem Yellow Cab. Sure enough, we're told not only do Richard and Jacob work there, but the two of them will be in on Monday morning at 9am to pick up their paychecks. You can bet Jacob is not going to miss that. This gets us our final required marker, **Marker Bl**, which represents the information we need to tell the police where to nab him. And with that we're ready to answer questions.

#### Turn 10: Horton's Ice Cream (6-6463)

Before we wrap up the case, we noticed in the paper that Horton's Ice Cream is giving away free scoops to the first kids who can guess the year they were founded. We can look up the address of Horton's Ice Cream using the White pages or Yellow pages, but how do we figure out what year the company was founded? There are two ways. First, we might spot that they put an advert in the Yellow pages stating their year of founding. Alternatively, we could use our Detective's Research guide to identify places to conduct useful research. Both (8-5257 Building Permits & Construction Records) and (6-5810 - NYC Department of Finance) could look up the information we need.



## HINTS

### STOP!

Do not access the hints section except when looking up a specific hint from the table of contents at the start of this case book.

#### Hint for Marker Al

(must be found by end of day 1)

See if you can figure out how to confirm the identity of the robber.

If this information is helpful, mark **2** demerit boxes in your case log.

For another hint, go to 8-9249 on p.65.

If you still need help, as a last resort 🗹 Tick 3 demerit boxes in your case log, then visit the following lead where this item is obtained:

• 5-8755 on p.46



#### Hint for Marker Bl

(must be found by end of day 2)

We still need to figure out where and when the police can catch the suspect. We don't want to just bust down a door on a hunch.

If this information is helpful, mark **2** demerit boxes in your case log.

For another hint, go to 7-3771 on p.54.

If you still need help, as a last resort **V** Tick **3** demerit boxes in your case log, then visit the following lead where this item is obtained:

• 7-5502 on p.56



#### Hint for Marker Cl

(must be found by end of day 2)

We may have our suspicions about an accomplice, but we need more proof of his identity.

If this information is helpful, mark **2** demerit boxes in your case log.

For another hint, go to 2-7756 on p.30.

For another hint, go to 1-3901 on p.23.

For another hint, go to 2-2915 on p.27.

For another hint, go to 5-0469 on p.42.

If you still need help, as a last resort 🗹 Tick 3 demerit boxes in your case log, then visit one or more of the following leads where this item is obtained:

- 1-7062 on p.24
- 5-1290 on p.44



#### Hint for Marker D1

(must be found by end of day 1)

Whenever we have a criminal escaping from a crime scene, we should try to retrace his steps as far as possible. We might be able to figure out how he made his getaway and whether he had assistance...

If this information is helpful, mark **2** demerit boxes in your case log.

For another hint, go to 3-1774 on p.34.

If you still need help, as a last resort 🗹 Tick 3 demerit boxes in your case log, then visit the following lead where this item is obtained:

• 2-5808 on p.28

**≁₩®₩**₽₽₽₽₽

#### Horton's Ice Cream

It's not uncommon for businesses to mention the date of their founding in yellow page advertisements. Alternatively you might be able to look up the date directly from city building permits or property tax records.

☑ If this information is helpful, mark **2** demerit boxes in your case log.



#### Help I'm Lost

If you're at a loss for what to do, here are some suggestions:

- Check the previous day's introductions, make sure you didn't break the game by forgetting to trigger an evening event.
- Check the previous day's newspapers and look for places to visit.
- Advance the current time to the day's evening event and read about any required markers.
- If you can't figure out how to find a marker, read a hint for that marker (the first hint will just give you a little nudge).
- Remember that you can use the Reverse Directory to locate places on a certain black or around a certain location.
- Remember that you can lookup apartment buildings in the Reverse Directory to find neighbors and apartment building doormen.
- Remember to think about transportation: Subway stations are commonplace and generally run North-South; busses run crosstown; each neighborhood has their own cab company.
- Try re-examining documents that you have previously gained access to, maybe there is a clue in one.
- Try re-reading leads to see if you missed something, and to make sure you didn't forget to revisit a lead that has changed between days.
- The rulebook has more FAQ items that may help you.

